

THERMA TECH 3400

Residential Steel Garage Doors





Therma Tech 3400

BETTER



Door: Ltd Lifetime



Hardware: 3 yr



Springs: 3 yr

- R-9.0 Thermal Rating
- Steel Construction
- 1½" Polystyrene

- 7 Colors
- 6 Panel Designs
- 26 Window Designs

Thermal Rating Customizations Low Maintenance **Luxury Level**



Section Detail

SECTION DETAIL Therma Tech panels are produced in a woodgrain texture exterior face and stucco interior surface. All doors are customizable with 26 window designs and include clear annealed glass.

Left Facing Page Image:

White long raised with modern lite R LH panels

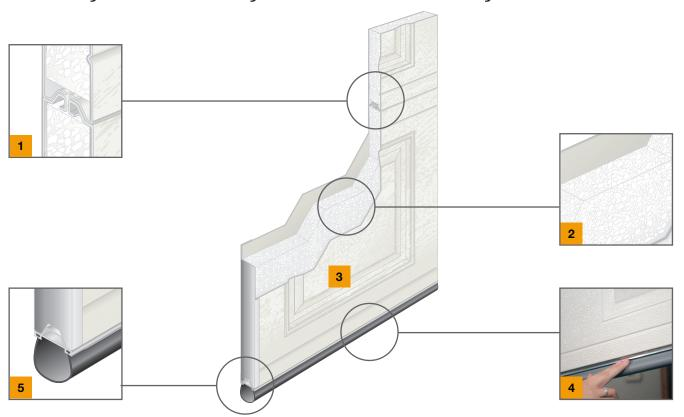
Bottom Left Image:

Close-up of a white long raised panel with woodgrain texture

Therma Tech 3400

Panel Features

The Industry Leader in Innovative Door Safety, Durability, and Efficiency



Tongue & Groove Section Joints 1

Precisely designed thermally broken section joints reduce air infiltration and create weather tight seal.

Aluminum Retainer 4

Hörmann minimizes floor corrosion by utilizing an aluminum bottom seal retainer that never rusts and is more durable than brittle plastic retainers.

Sandwich Construction 2

3-layer steel front and back construction with insulating polystyrene core increases energy savings.

Bottom Weather Seal 5

Keeps out wind, rain, debris and other elements for added energy savings.

Panel Embossment 3

Easy to clean woodgrain texture, galvanized and finish painted steel provide years of trouble-free performance and beauty.


Short Raised (Traditional)Long Raised (Ranch)

3 Country4 Cottage5 Shaker6 Flush

Panel Design Options

CHOOSE YOUR PANEL DESIGN.

Panels come in six different styles allowing you to choose the perfect match for the design of your home.



Therma Tech 3400

Color & Glass Options



Color Options

CHOOSE YOUR BEST MATCH.

Panels are available in seven standard colors ready for your personal touch to enhance the look of your home.

- 1 White
- 2 Sandstone
- 3 Almond
- 4 Brown
- 5 Black
- 6 Medium Wood Grain*
- 7 Dark Wood Grain*


Glass Options



- 1 1/8" Clear
- 2 1/8" Bronze
- White Laminated
- 4 Black Laminated
- 5 Satin Etch
- 6 Frosted Gluechip
- 7 1/8" Greylite
- 8 1/8" Mistlite
- 9 1/8" Obscure

^{*}Wood grain colors are NOT available for Flush design

Window Design Options



- 1 Standard Short
- Standard Long
- 3 Cross Short
- 4 Cross 8 Long (4 panels)
- Cross 8 Long (2 panels)
- 6 Cross 8 Long & Cross Arch
- 7 Cross Arch
- 8 Stockbridge Long
- 9 Stockbridge Short
- 10 Stockbridge & Arch Long
- 11 Stockbridge Arch
- 12 Prairie Long
- 13 Prairie Short
- 14 Cathedral Long
- 15 Cathedral Short
- 16 Cascade Long
- 17 Cascade Short
- 18 Diamond Long
- 19 Diamond Short
- 20 Sherwood Long
- 21 Sherwood Short
- 22 Sunrise Ranch (4 panels)
- 23 Sunrise Ranch (2 panels)
- 24 Sunrise Traditional (8 panels)
- 25 Sunrise Traditional (4 panels)



FIVE PRODUCTION PLANTS, ONE FAMILY



Puyallup, WA - Sectional Doors



Montgomery, IL - Sectional Doors



Barrie, ON Canada - High Performance Doors



Burgettstown, PA - High Performance Doors

As one of the world's leading manufacturers of doors we're committed to providing the best quality, value, and selection.

Whether residential, commercial or industrial, we have the door you're looking for. Each Hörmann product gives you the perfect array of benefits and options to satisfy your customers.

USA

Toll Free: 800.365.3667 Email: info@hormann.us Website: hormann.us

Canada

Toll Free: 866.792.9968 Email: info@hormann.ca Website: hormann.ca

Mexico

Toll Free: 52 (81) 8308 7481 Email: info@hormann.com.mx































follow us on social media







